

I-SHEET NUMBER: INST-00015 PART NUMBER: N16-CCTX, N16-QCTX PRODUCT: Growler Running Board APPLICATION: 2016-2018 Nissan XD CREW CAB 2016-2018 Nissan XD QUAD CAB

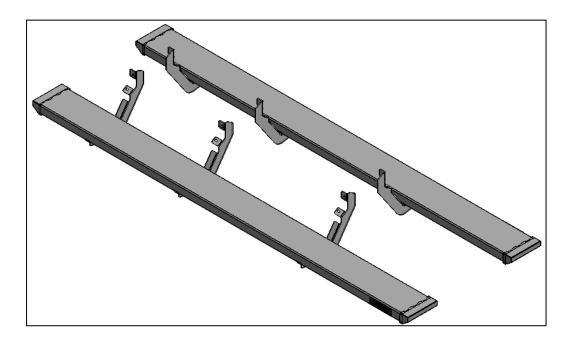
HARDWARE DESCRIPTION		OTV
HWKT-00024X		QTY.
FLBW-00894	M8-1.25 X 30MM CLASS 8.8 FLANGE CAP SCREW W/WASHER	12
FLHB-00688	3/8"-16 X 1" GRADE 5 HEX SERRATED FLANGE BOLT	12

PARTS INCLUDED	
Running Boards	
Rocker Panel mounting Brackets	
Threaded clamp plates	


- -



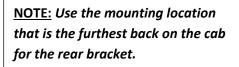




<u>Step 1:</u> Remove factory-running boards if equipped and discard. You will see the 8mm threaded mounts in the body.



Step 2: Starting with the driver's side, install the (x3) rocker panel mounting brackets to the factory attachment points using the supplied M8X30mm Hex Cap Bolt with washer and leave loose at this time.





<u>Step 3</u>: Set running board along the top of the two brackets and center along the cab front/back.





I-SHEET NUMBER: INST-00015 PART NUMBER: N16-CCTX, N16-QCTX PRODUCT: Growler Running Board APPLICATION: 2016-2018 Nissan XD CREW CAB 2016-2018 Nissan XD QUAD CAB

<u>Step 4:</u> Insert the supplied threaded brackets (x3) inside the running board lip over the top of each bracket.

<u>Step 5</u>: After final adjustment, tighten all running board threaded mounts.

<u>Step 6:</u> Next, tighten the lower attachment points (x3).

<u>Step 7</u>: Finish by tightening the upper mounts (x3).

