



I-SHEET: INST-00043 PART NUMBER: GFT05CC-TX, GFT05QC-TX PRODUCT: Growler Running Board APPLICATION: 2005-19 TOYOTA TACOMA CREW CAB, QUAD CAB

HARDWARE DESCRIPTION	QTY.
НWKT-00024Х	
M8-1.25 X 30MM FLANGED CAP	12
SCREW W/WASHER	
3/8"-16 X 1" HEX SERRATED	12
FLANGED BOLT	

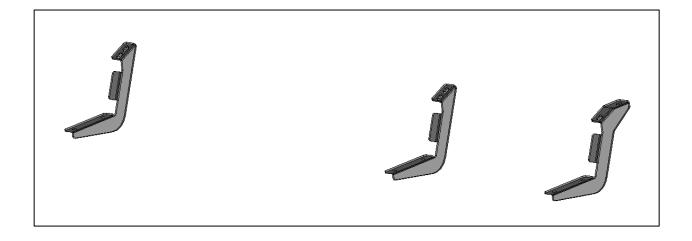
PARTS INCLUDED	QTY
Running Board	2
Rocker Panel mounting Brackets	6
Threaded clamp plates	6



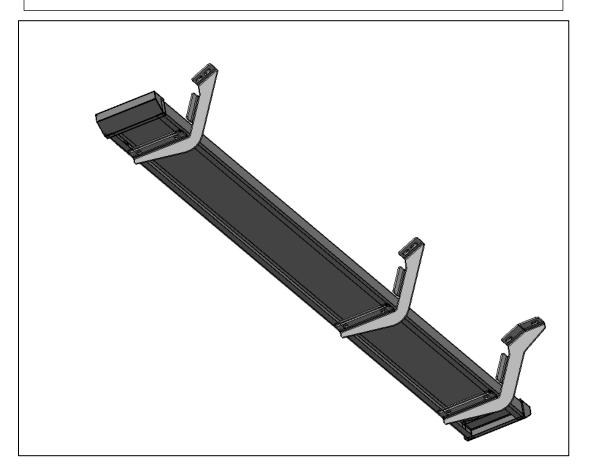




<u>Step 1</u> Beginning with the driver side, remove the factory hardware and discard. <u>**Step 2**</u> Next, install the three rocker panel mounting brackets with the supplied M8x25mm Hex bolts with integrated washers and leave loose.



<u>Step 3</u>: Set running board along the top of all three brackets and center along the cab.





I-SHEET: INST-00043 PART NUMBER: GFT05CC-TX, GFT05QC-TX PRODUCT: Growler Running Board APPLICATION: 2005-19 TOYOTA TACOMA CREW CAB, QUAD CAB

<u>Step 4</u>: Insert the supplied threaded brackets (x3) inside the running board lip over the top of each bracket.

<u>Step 5:</u> With the supplied 3/8" x 1" hex bolts, secure each mounting location and leave loose.

<u>Step 6</u>: After final adjustment, tighten all running board threaded mounts.

<u>Step 7</u>: Next, adjust frame brackets so the running board is level with body of the vehicle and tighten all factory-mounting locations.

<u>Step 8</u>: Re-peat steps 2-7 for passenger side.

